WHITE PAPER

VMware vSphere[™] 4 Fault Tolerance: Architecture and Performance





Table of Contents

1. VMware Fault Tolerance Architecture	
1.1. Deterministic Record/Replay	
1.2. Fault Tolerance	
1.3. VMware vLockstep Interval	4
1.4. Transparent Failover	4
2. Performance Aspects and Best Practice Recommendations	5
2.1. FT Operations: Turning On and Enabling	
2.2. Resource Consumption	
2.3. Secondary Virtual Machine Execution Speed	5
2.4. I/O Latencies	
2.5. Network Link	6
2.6. NIC Assignments for Logging Traffic	6
2.7. Virtual Machine Placement	6
2.8. DRS and VMotion	7
2.9. Timer Interrupts.	7
2.10. Fault Tolerance Logging Bandwidth Sizing Guideline	7
3. Fault Tolerance Performance	
3.1. SPECjbb2005	
3.2. Kernel Compile	8
3.3. Netperf Throughput	9
3.4. Netperf Latency Bound Case	9
3.5. Filebench Random Disk Read/Write	
3.6. Oracle 11g	
3.7. Microsoft SQL Server 2005	
3.8. Microsoft Exchange Server 2007	13
4. VMware Fault Tolerance Performance Summary	14
5. Conclusion	14
Appendix A: Benchmark Setup	
Storage Array	
Primary and Secondary Hosts	
Client Machine	
Appendix B: Workload Details	16
SPECjbb2005	
Kernel Compile	
Netperf	
Filebench	
Oracle 11g — Swingbench	
MSSQL 2005 — DVD Store Benchmark	17
Exchange 2007 — Loadgen	18

VMware® Fault Tolerance (FT) provides continuous availability to virtual machines, eliminating downtime and disruption — even in the event of a complete host failure. This whitepaper gives a brief description of the VMware FT architecture and discusses the performance implication of this feature with data from a wide variety of workloads.

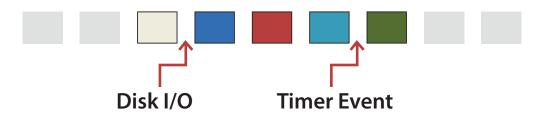
1. VMware Fault Tolerance Architecture

The technology behind VMware Fault Tolerance is called VMware® vLockstep. The following sections describe some of the key aspects of VMware vLockstep technology.

1.1. Deterministic Record/Replay

Deterministic Record/Replay is a technology introduced with VMware Workstation 6.0 that allows for capturing the execution of a running virtual machine for later replay. Deterministic replay of computer execution is challenging since external inputs like incoming network packets, mouse, keyboard, and disk I/O completion events operate asynchronously and trigger interrupts that alter the code execution path. Deterministic replay could be achieved by recording non-deterministic inputs and then by injecting those inputs at the same execution point during replay (see Figure 1). This method greatly reduces processing resources and space as compared to exhaustively recording and replaying individual instructions.

Figure 1. Event Injection during Replay



In order to efficiently inject the inputs at the correct execution point, some processor changes were required. VMware collaborated with AMD and Intel to make sure all currently shipping Intel and AMD server processors support these changes. See KB article 1008027 for a list of supported processors.

VMware currently supports record/replay only for uniprocessor virtual machines. Record/Replay of symmetric multi-processing (SMP) virtual machines is more challenging because in addition to recording all external inputs, the order of shared memory access also has to be captured for deterministic replay.

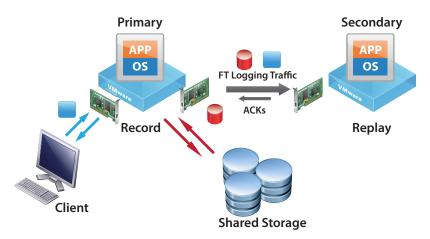
1.2. Fault Tolerance Logging Traffic

Figure 2 shows the high level architecture of VMware Fault Tolerance.

VMware FT relies on deterministic record/replay technology described above. When VMware FT is enabled for a virtual machine ("the primary"), a second instance of the virtual machine (the "secondary") is created by live-migrating the memory contents of the primary using VMware® VMotion™. Once live, the secondary virtual machine runs in lockstep and effectively mirrors the guest instruction execution of the primary.

The hypervisor running on the primary host captures external inputs to the virtual machine and transfers them asynchronously to the secondary host. The hypervisor running on the secondary host receives these inputs and injects them into the replaying virtual machine at the appropriate execution point. The primary and the secondary virtual machines share the same virtual disk on shared storage, but all I/O operations are performed only on the primary host. While the hypervisor does not issue I/O produced by the secondary, it posts all I/O completion events to the secondary virtual machine at the same execution point as they occurred on the primary.

Figure 2. High Level Architecture of VMware Fault Tolerance



The communication channel between the primary and the secondary host is established by the hypervisor using a standard TCP/IP socket connection and the traffic flowing between them is called FT logging traffic. By default, incoming network traffic and disk reads at the primary virtual machine are captured and sent to the secondary, but it is also possible to make the secondary virtual machine read disk I/O directly from the disk. See KB article 1011965 for more information about this alternative mode.

1.3. VMware vLockstep Interval

The primary virtual machine's execution is always ahead of the secondary with respect to physical time. However, with respect to virtual time, both the primary and secondary progress in sync with identical execution state. While the secondary's execution lags behind the primary, the vLockstep mechanism ensures that the secondary always has all the information in the log to reach the same execution point as the primary. The physical time lag between the primary and secondary virtual machine execution is denoted as the vLockstep interval in the FT summary status page.

Figure 3: vLockstep Interval in the FT Summary Status Page

Fault Tolerance	
Fault Tolerance Status:	Protected
Secondary Location:	perf-ursula.eng.vmware.com
Total Secondary CPU: Total Secondary Memory:	254 MHz 384.00 MB
vLockstep Interval: Log Bandwidth:	♥ 0.01 seconds83 KBps

The vLockstep interval is calculated as a moving average and it assumes that the round-trip network latency between the primary and secondary hosts is constant. The vLockstep interval will increase if the secondary virtual machine lacks sufficient CPU cycles to keep up with the primary. Under this circumstance, whenever the primary virtual machine becomes idle (for example while waiting for an I/O completion) the secondary will catch up and the vLockstep interval will reduce. If the vLockstep interval is consistently high, the hypervisor may slow the primary virtual machine to let the secondary catch up.

1.4. Transparent Failover

FT ensures that there is no or data or state loss in the virtual machine when the failover happens. Also, after a failover, the new primary will perform no I/O that is inconsistent with anything previously issued by the old primary. This is achieved by ensuring that the hypervisor at the primary commits to any externally visible action, such as network transmits or disk writes, only after receiving an acknowledgement from the secondary that it has received all the log events preceding that event.

2. Performance Aspects and Best Practice Recommendations

This section describes the performance aspects of Fault Tolerance with best practices recommendations to maximize performance. For operational best practices please refer to the VMware Fault Tolerance Recommendations and Considerations on VMware vSphere 4 White Paper.

2.1. FT Operations: Turning On and Enabling

There are two types of FT operations that can be performed on a virtual machine: Turning FT on or off, and enabling or disabling FT. The performance implications of these operations are as follows:

"Turn On FT" prepares the virtual machine for FT.

- When FT is turned on, devices that are not supported with FT are prompted for removal, and the virtual machines memory reservation is set to its memory size to prevent ballooning or swapping.
- Use of processor's hardware MMU feature (AMD RVI/Intel EPT) results in non-determinism and therefore it is not supported with FT. When FT is turned on for a virtual machine, hardware MMU feature is disabled for that virtual machine. However, virtual machines that don't have FT turned on can take advantage of hardware MMU on the same host.
- Turning on FT will not succeed if the virtual machine is powered on and is using Hardware MMU. In this case, the virtual machine first needs to be either powered off, or migrated to a host that does not have hardware MMU. Similarly turning off FT on a powered-on virtual machine would not make the virtual machine automatically use hardware MMU; the virtual machine would need to be powered off and powered back on or migrated to a host that supports hardware MMU for the changes to take effect. Please see KB article 1008027 for more information on which guest OS and CPU combination requires power on/off operations for changes to take effect.

"Enable FT" operation enables Fault Tolerance by live-migrating the virtual machine to another host to create a secondary virtual machine.

- Since live-migration is a resource-intensive operation, limiting the frequency of enable/disable FT operations is recommended.
- The secondary virtual machine uses additional resources on your cluster. Therefore if the cluster has insufficient CPU or memory resources, the secondary will not be created.

When "Turn on FT" operation succeeds for a virtual machine that is already powered on, it automatically creates a new secondary virtual machine. So it has the same effect as "Enabling FT".

2.2. Resource Consumption

The additional resource requirements for running a virtual machine with Fault Tolerance enabled are as follows:

- · CPU cycles and memory for running the secondary virtual machine
- CPU cycles for recording on the primary host and replaying on the secondary host
- CPU cycles for sending FT logging traffic from the primary host and receiving it on the secondary
- Network bandwidth for the FT logging traffic

Record and replay may consume different amounts of CPU depending on the event being recorded and replayed, and as a result, slight differences in the CPU utilization of the primary and the secondary virtual machines is common and can be ignored.

2.3. Secondary Virtual Machine Execution Speed

As explained in section 1.3, the hypervisor may slow down the primary virtual machine if the secondary is not keeping up pace with the primary. Secondary virtual machine execution can be slower than the primary for a variety of reasons:

- The secondary host has a CPU with a significantly lower clock frequency
- · Power management is enabled on the secondary host, causing the CPU frequency to be scaled down
- The secondary virtual machine is contending for CPU with other virtual machines

To ensure that the secondary virtual machine runs as fast as the primary, it is recommended that:

- The hosts in the FT cluster are homogenous, with similar CPU make, model, and frequency. The CPU frequency difference should not exceed 400 MHz.
- Both the primary and secondary hosts use the same power management policy.
- CPU reservation is set to full for cases where the secondary host could be overloaded. The CPU reservation setting on the primary applies to the secondary as well, so setting full CPU reservation ensures that the secondary gets CPU cycles even when there is CPU contention.

2.4. I/O Latencies

All incoming network packets to the primary, and all disk reads at the primary, are immediately sent to the secondary. However, as explained in section 1.4, network transmits and disk writes at the primary are held until the secondary acknowledges that all events that precede the packet transmit or disk write. As a result, the round-trip network latency between the primary and the secondary affects the I/O latency of disk writes and network transmit operations. Since the round trip latency in a LAN environment is usually in the order of a few hundred microseconds, and disk I/O latencies are usually on the order of a few milliseconds, this delay does not impact disk write operations. One may, however, notice delays in network ping responses if the response time is shown in microseconds. For best performance, it is recommended that the round-trip network latency between the primary and secondary host be less than 1 millisecond.

2.5. Network Link

Since the primary and secondary virtual machines proceed in vLockstep, the network link between the primary and the secondary host plays an important role in performance. A Gigabit link is required to avoid congestion. In addition, higher bandwidth network interfaces generally have lower transmission latency. If the network is congested and the primary host is not able to send traffic to the secondary (i.e. when the TCP window is full), then the primary virtual machine will make little or no forward progress. If the network connection between the primary and secondary hosts goes down, either the current primary or the current secondary virtual machine will take over, and the other virtual machine will die.

2.6. NIC Assignments for Logging Traffic

FT generates two types of network traffic:

- Migration traffic to create the secondary virtual machine
- · FT logging traffic

Migration traffic happens over the NIC designated for VMotion and it causes network bandwidth usage to spike for a short time. Separate and dedicated NICs are recommended for FT logging traffic and VMotion traffic, especially when multiple FT virtual machines reside on the same host. Sharing the same NIC for both FT logging and VMotion can affect the performance of FT virtual machines whenever a secondary is created for another FT pair or a VMotion operation is performed for any other reason.

VMware vSwitch networking allows you to send vMotion and FT traffic to separate NICs while also using them as redundant links for NIC failover. See KB article 1011966 for more information.

Adding multiple uplinks to the virtual switch does not automatically result in distribution of FT logging traffic. If there are multiple FT pairs, then traffic could be distributed with IP-hash based load balancing policy, and by spreading the secondary virtual machines to different hosts.

2.7. Virtual Machine Placement

FT logging traffic is asymmetric: the bulk of the traffic flow happens from the primary to the secondary hosts and the secondary host only sends back acknowledgements. If multiple primary virtual machines are co-located on the same host, they could all compete for the same network bandwidth on the logging NIC. Idle virtual machines consume less bandwidth, but I/O-intensive virtual machines can consume a lot of network bandwidth. It can be helpful to place the primary of one FT pair and the secondary of another FT pair on the same host to balance the traffic on the FT logging NIC.

It is recommended that FT primary virtual machines be distributed across multiple hosts and, as a general rule of thumb, the number of FT virtual machines be limited to four per host. In addition to avoiding the possibility of saturating the network link, it also reduces the number of simultaneous live migrations required to create new secondary virtual machines in the event of a host failure.

2.8. DRS and VMotion

DRS takes into account the additional CPU and memory resources used by the secondary virtual machine in the cluster, but DRS does not migrate FT enabled virtual machines to load balance the cluster. If either the primary or secondary dies, a new secondary is spawned and is placed on the candidate host determined by HA. The candidate host determined by HA may not be an optimal placement for balancing, however one can manually VMotion either the primary or the secondary virtual machines to a different host as needed.

2.9. Timer Interrupts

Though timer interrupts do not significantly impact FT performance, all timer interrupt events must be recorded at the primary and replayed at the secondary. This means that having a lower timer interrupt rate results in a lower volume of FT logging traffic. The following table illustrates this.

Guest OS	Timer interrupt rate	Idle VM FT traffic
RHEL 5.0 64-bit	1000 Hz	1.43 Mbits/sec
SLES 10 SP2 32-bit	250 Hz	0.68 Mbits/sec
Windows 2003 Datacenter Edition	82 Hz	0.15 Mbits/sec

Where possible, lowering the timer interrupt rate is recommended. See KB article 1005802 for more information on how to reduce timer interrupt rates for Linux guest operating systems.

2.10. Fault Tolerance Logging Bandwidth Sizing Guideline

As described in section 1.2, FT logging network traffic depends on the number of non-deterministic events and external inputs that need to be recorded at the primary virtual machine. Since the majority of this traffic usually consists of incoming network packets and disk reads, it is possible to estimate the amount of FT logging network bandwidth (in Mbits/sec) required for the virtual machine using the following formula:

FT logging bandwidth \sim [(Average disk read throughput in Mbytes/sec * 8) + Average network receives (Mbits/sec)] * 1.2

In addition to the inputs to the virtual machine, this formula reserves 20 percent additional networking bandwidth for recording non-deterministic CPU events and for the TCP/IP headers

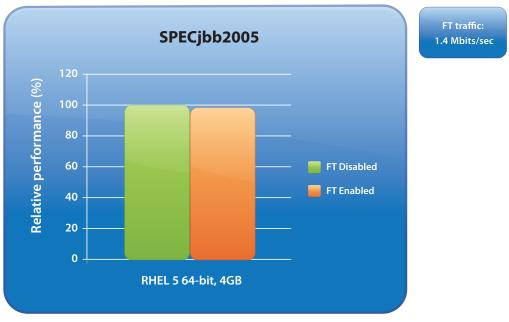
3. Fault Tolerance Performance

This section discusses the performance characteristics of Fault Tolerant virtual machines using a variety of micro-benchmarks and real-life workloads. Micro-benchmarks were used to stress CPU, disk, and network subsystems individually by driving them to saturation. Real life workloads, on the other hand, have been chosen to be representative of what most customers would run and they have been configured to have a CPU utilization of 60 percent in steady state. Identical hardware test beds were used for all the experiments, and the performance comparison was done by running the same workload on the same virtual machine with and without FT enabled. The hardware and experimental setup details are provided in the Appendix. For each experiment, the traffic on the FT logging NIC during the steady state portion of the workload is also provided as a reference.

3.1. SPECibb2005

SPECjbb2005 is an industry standard benchmark that measures Java application performance with particular stress on CPU and memory. The workload is memory intensive and saturates the CPU but does little I/O. Because this workload saturates the CPU and generates little logging traffic, its FT performance is dependent on how well the secondary can keep pace with the primary.

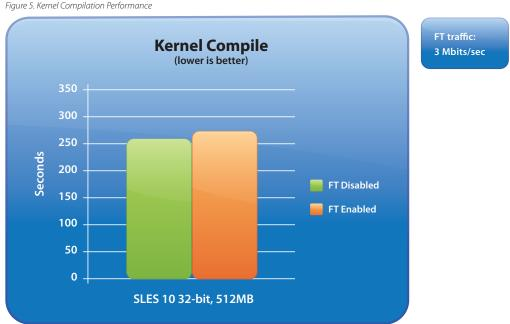
Figure 4. SPECjbb2005 Performance



3.2. Kernel Compile

This experiment shows the time taken to do kernel compile, which is both CPU and MMU intensive workload due to forking of many parallel processes. As with the previous experiment, CPU is 100 percent utilized and thus FT performance is dependent on how well the secondary can keep pace with the primary. This workload does some disk reads and writes, but generates no network traffic. Besides timer interrupt events, the FT logging traffic includes the disk reads. As seen in the Figure 5, the performance overhead of enabling FT was very small.

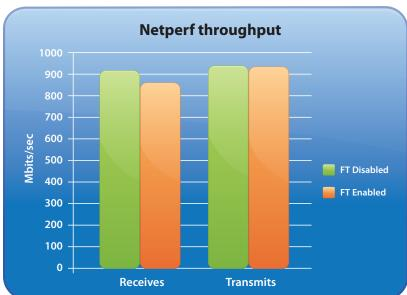
Figure 5. Kernel Compilation Performance



3.3. Netperf Throughput

Netperf is a micro-benchmark that measures the throughput of sending and receiving network packets. In this experiment netperf was configured so packets could be sent continuously without having to wait for acknowledgements. Since all the receive traffic needs to be recorded and then transmitted to the secondary, netperf Rx represents a workload with significant FT logging traffic. As shown in Figure 6, with FT enabled, the virtual machine received 890 Mbits/sec of traffic while generating and sending 950 Mbits/sec of logging traffic to the secondary. Transmit traffic, on the other hand, produced relatively little FT logging traffic, mostly from acknowledgement responses and transmit completion interrupt events.

Figure 6. Netperf Throughput

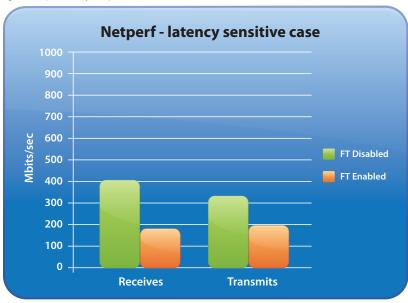


FT traffic Rx: 950 Mbits/sec
FT traffic Tx: 54 Mbits/sec

3.4. Netperf Latency Bound Case

In this experiment, netperf was configured to use the same message and socket size so that outstanding messages could only be sent one at a time. Under this setup, the TCP/IP stack of the sender has to wait for an acknowledgment response from the receiver before sending the next message and, thereby, any increase in latency results in a corresponding drop in network throughput. Note in reality almost all applications send multiple messages without waiting for acknowledgment, so application throughput is not impacted by any increase in network latency. However since this experiment was purposefully designed to test the worst-case scenario, the throughput was made dependent on the network latency. There are not any known real world applications that would exhibit this behavior. As discussed in section 1.4, when FT is enabled, the primary virtual machine delays the network transmit until the secondary acknowledges that it has received all the events preceding the transmission of that packet. As expected, FT enabled virtual machines had higher latencies which caused a corresponding drop in throughput.

Figure 7. Netperf Latency Comparison

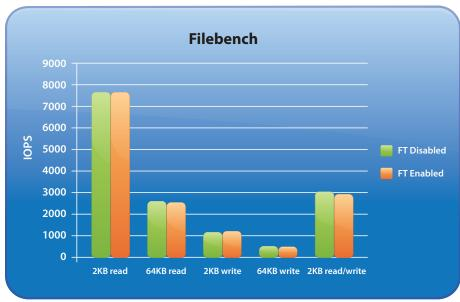


FT traffic Rx: 500 Mbits/sec Tx: 36 Mbits/sec

3.5. Filebench Random Disk Read/Write

Filebench is a benchmark designed to simulate different I/O workload profiles. In this experiment, filebench was used to generate random I/Os using 200 worker threads. This workload saturates available disk bandwidth for the given block size. Enabling FT did not impact throughput; however, at large block sizes, disk read operations consumed significant networking bandwidth on the FT logging NIC.

Figure 8. Filebench Performance



FT traffic 2K read: 155 Mbits/sec 2K write: 3.6 Mbits/sec 64K read: 1400 Mbits/sec 64K write: 1.96 Mbits/sec 2K read/write: 34 Mbits/sec

3.6. Oracle 11g

In this experiment, an Oracle 11g database was driven using the Swingbench Order Entry OLTP (online transaction processing) workload. This workload has a mixture of CPU, memory, disk, and network resource requirements. 80 simultaneous database sessions were used in this experiment. Enabling FT had negligible impact on throughput as well as latency of transactions.

Figure 9. Oracle 11g Database Performance (throughput)

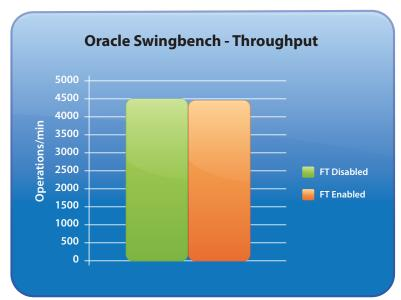
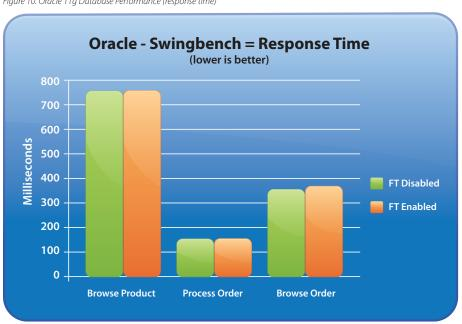


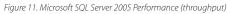


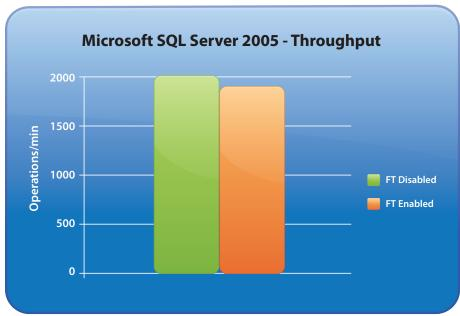
Figure 10. Oracle 11g Database Performance (response time)



3.7. Microsoft SQL Server 2005

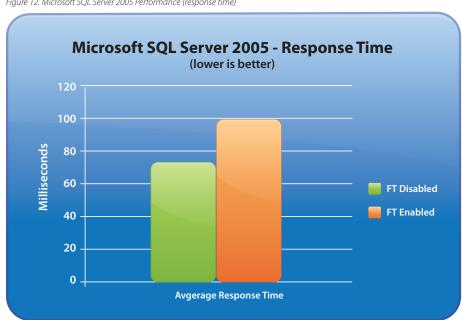
In this experiment, the DVD Store benchmark was used to drive the Microsoft SQL Server® 2005 database. This benchmark simulates online transaction processing of a DVD store. Sixteen simultaneous user sessions were used to drive the workload. As with the previous benchmark, this workload has a mixture of CPU, memory, disk, and networking resource requirements. Microsoft SQL Server however issues many RDTSC instructions, which read the processor time stamp counter. This information has to be recorded at the primary and replayed by the secondary virtual machine. As a result, the network traffic of this workload includes the time stamp counter information in addition to the disk reads and network packets.





FT traffic: 18 Mbits/sec

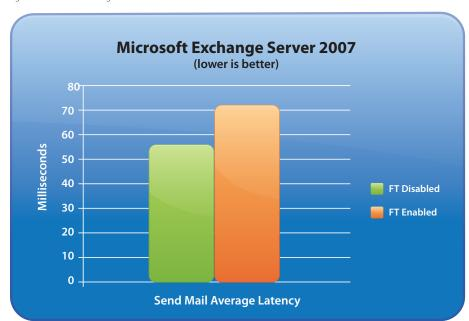
Figure 12. Microsoft SOL Server 2005 Performance (response time)



3.8. Microsoft Exchange Server 2007

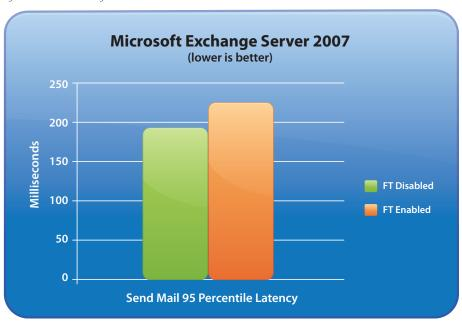
In this experiment, the Loadgen workload was used to generate load against Microsoft Exchange Server 2007. A heavy user profile with 1600 users was used. This benchmark measures latency of operations as seen from the client machine. The performance charts below report both average latency and 95th percentile latency for various Exchange operations. The generally accepted threshold for acceptable latency is 500 ms for the Send Mail operation. While FT caused a slight increase, the observed SendMail latency was well under 500 ms with and without FT.

Figure 13. Microsoft Exchange Server 2007 Performance



FT traffic: 13 to 20 Mbits/sec

Figure 14. Microsoft Exchange Server 2007 Performance



4. VMware Fault Tolerance Performance Summary

All Fault Tolerance solutions rely on redundancy. Additional CPU and memory resources are required to mirror the execution of a running virtual machine instance. Also, some amount of CPU is required for recording, transferring, and replaying log events. The amount of CPU required is mostly dependent on incoming I/O. If the primary virtual machine is constantly busy and resource constraints at the secondary prohibit catching up, the primary virtual machine will be de-scheduled to allow the secondary to catch up.

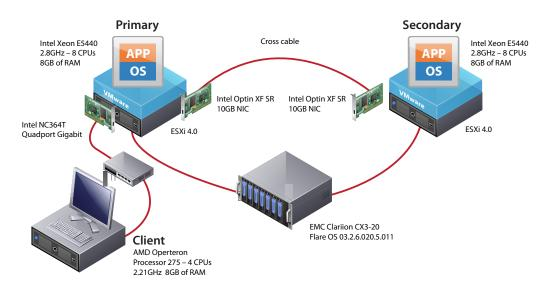
The round-trip network latency between the primary and the secondary hosts affects the I/O latency for disk writes and network transmits. Impact on disk write operation, however, is minimal since the round trip latency is usually only on the order of a few hundred microseconds, and disk I/O operations have latencies in milliseconds.

When there is sufficient CPU headroom for record/replay, and sufficient network bandwidth to handle the logging traffic, enabling FT has very little impact on throughput. Real-life workloads exhibit very small, generally user imperceptible latency increase with Fault Tolerance enabled.

5. Conclusion

VMware Fault Tolerance is a revolutionary new technology that VMware is introducing with vSphere. The architecture and design of VMware vLockstep technology allows hardware-style Fault Tolerance on single-CPU virtual machines with minimal impact to performance. Experiments with a wide variety of synthetic and real-life workloads show that the performance impact on throughput and latency is small. These experiments also demonstrate that a Gigabit link is sufficient for even the most demanding workloads.

Appendix A: Benchmark Setup



Storage Array

System: ClariiON CX3-20 FLARE OS: 03.26.020.5.011

LUNs: RAID 5 LUNs (6 disks), RAID 0 LUNS (6 disks)

Primary and Secondary Hosts

System: Dell PowerEdge 2950

Processor: Intel® Xeon® CPU E5440 @ 2.83GHz

Number of cores: 8; Number of sockets: 2; L2 cache: 6M

Memory: 8GB

Client Machine

System: HP Proliant DL385 G1

Processor: AMD Opteron 275 @2.21 Ghz Number of cores: 4, Number of sockets: 2

Memory: 8GB

OS: Windows Server 2003 R2 Enterprise Edition, Service Pack 2, 32-bit

NICs: Two Broadcom HP NC7782 Gigabit Ethernet NICs, one connected to the LAN, one connected via private switch to the primary ESX host.

Appendix B: Workload Details

SPECjbb2005

Virtual machine configuration: 1 vCPU, 4GB RAM, Enhanced VMXNET virtual NIC, LSI Logic virtual SCSI adapter

OS version: RHEL5.1, x64

Java Version: JRockit R27.4.0, Java 1.6.0_22

Benchmark parameters:

No of warehouses: Two

JVM Parameters: -XXaggressive -Xgc:parallel -XXcompactratio8 -XXminblocksize32k -XXlargeObjectLimit=4k -Xmx1024m

-Xms1024m

Note: Scores for the first warehouse run were ignored.

Kernel Compile

Virtual machine configuration: 1 vCPU, 1GB RAM, LSI Logic Virtual SCSI adapter

OS version: SLES 10 SP2 x86_64

Kernel version: 2.16.16.60-0-21-default

Benchmark details: Time taken to compile (make bzlmage) Linux kernel 2.6.20 was measured. Experiment was repeated 5 times and

the average run time was reported.

Netperf

Virtual machine configuration: 1 vCPU, 1GB RAM, LSI Logic Virtual SCSI adapter

OS version: SLES 10 SP2 x86_64

Kernel version: 2.16.16.60-0-21-default

Netperf configuration for throughput case: Remote and local

Message size: 8K, Remote and local socket size: 64K

Netperf configuration for latency sensitive case: Remote and local message size: 8K; Remote and local socket size: 8K

Filebench

Virtual machine configuration: 1 vCPU, 1GB RAM, LSI Logic Virtual SCSI adapter

OS version: SLES 10 SP2 x86_64

Kernel version: 2.16.16.60-0-21-default

Filebench configuration: IO size :2K, 64K shadow threads: 200, disk type: raw, directIO:1, usermode: 0, personality: oltp_read, runtime:

300 secs

Oracle 11g — Swingbench

 $Virtual\ machine\ configuration:\ 1\ vCPU,\ 4GB\ RAM,\ Enhanced\ VMXNET\ virtual\ NIC,\ LSI\ Logic\ virtual\ SCSI\ adapter$

OS version: SLES 10 SP2, x86_64

Kernel version: 2.16.16.60-0-21-default

Oracle Version: 11.1.0.6.0

Database Details: Max number of processes – 150; SGA buffer size: 1535MB; Data file size: 23GB, index, redo and database files on the

same location

Swingbench configuration:

Swingbench version: 2.2, Calling Circle Database

No of orders: 23550492 No of Customers: 864967

Runtime: 30 mins

ODBC driver: ojdbc6.jar

Driver Type: Thin No of Users: 80

Pooled: 1

LogonDelay: 0

Transaction MinDelay: 50
Transaction MaxDelay: 250

QueryTimeout: 60

Workload Weightage: NewCustomerProcess - 20, BrowseProducts - 50, ProcessOrders - 10, BrowseAndUpdateOrders - 50

Note: Database was restored from backup before every run

MSSQL 2005 — DVD Store Benchmark

Virtual machine configuration: 1 vCPU, 4GB RAM, Enhanced VMXNET virtual NIC, LSI Logic virtual SCSI adapter

OS version: Windows Server 2003 R2 Datacenter Edition, 64 bit

MSSQL version: 9.0.1399

Database Size: 20,2971MB (~200GB), split into two vmdk files of 150GB size each

Database row count: 200,000,000 customers, 10,000,000 orders per month, 1,000,000 products

Dell DVD Store benchmark version: 2007/12/03

Benchmark parameters

n_threads: 16

ramp_rate: 2

run_time: 30 mins

warmup_time: 4 mins

think_time: 0.40 secs

pct_newcsutomers: 40

n_searches: 5

search_batch_size: 8

n_line_items: 10

db_size_str: L

Note: Database was restored from backup after every run

VMWARE WHITE PAPER

Exchange 2007 — Loadgen

Virtual machine configuration: 1 vCPU, 4GB RAM, Enhanced VMXNET virtual NIC, LSI Logic virtual SCSI adapter

OS version: Windows Server 2003 R2, Datacenter Edition, 64-bit

Exchange version: Exchange Server 2007 SP1, 64-bit version (08.01.0240.006)

Exchange configuration: AD, Mail Hub, IIS and all other Exchange components installed on the same virtual machine

Exchange Database: Two 150GB databases, each hosting 800 users

Loadgen version: 08.02.0045, 32-bit version (4/25/2008)

Loadgen configuration:

Profile: Heavy user profile

Users: 1600 users

Length of Simulation day: 8 hrs

Test length: 4hrs

Total Number of tasks: 107192 (1.24 tasks per second)

Notes:

- Exchange mailbox database was restored from backup before every run
- Microsoft Exchange Search Indexer Service was disabled when the benchmark was run

VMware vSphere 4 Fault Tolerance: Architecture and Performance Source: Technical Marketing, SD Revision: 20090811

