# Best Practices for VMware vSAN with Epic on Dell EMC VxRail





# Table of contents

Executive Summary	3
Business Case	3
Overview and Purpose	3
Key Takeaways	3
Business Values	3
Key Results	4
Audience	4
Technology Overview	5
Dell EMC VxRail	5
VMware vSphere 6.7 U3	6
VMware vSAN 6.7 U3	6
InterSystems Caché and IRIS	7
Microsoft SQL Server 2016	7
Solution Configuration	7
Hardware Resources	7
Network Configuration	8
Architecture Diagram	9
vSAN Storage Policy Configuration	11
Storage Policies and Epic EHR Workloads	13
Software Resources	13
Operational Database Caché Linux VM Best Practices and Layout	14
SQL Cogito VM Best Practices and Layout	15
Solution Validation	16
Conclusion	16
Reference	16
About the Author	16

# **Executive Summary**

#### **Business Case**

A typical EHR environment usually consists of several different storage arrays coupled with dozens of hosts. Healthcare IT departments must not only administer and maintain this environment, but they must also publish new applications, provision new hardware, and investigate new technologies. Given these mandates, many Healthcare IT CTOs are looking to lower costs. Expanding IT departments to host large scale data centers isn't a goal for most hospitals. This presents a challenge to most healthcare providers today: how does a hospital provide its clinicians and patients cutting-edge technology on a robust and responsive infrastructure without increasing costs and impacting patient care?

Dell Technologies can answer the challenge by hosting these core business functions on Dell EMC VxRail. Adopting VxRail minimizes the need to maintain legacy infrastructure and is capable of delivering mission-critical response times. VxRail is an enterprise-class, hyperconverged appliance that allows administrators to manage compute and storage with a single platform. There is no need to deploy or maintain separate arrays and storage networking hardware with VxRail. Its policy-based management removes the burden of provisioning and modifying numerous LUNs and data services. With its consistency and flexibility, VxRail provides the simplest path from server virtualization to hyperconverged infrastructure and true hybrid cloud architecture.

This document showcases VMware best practices and design guidelines for the Epic Operational and Analytical databases on Dell EMC VxRail.

## Overview and Purpose

VMware and Epic have conducted the initial testing that has indicated that VxRail provides acceptable performance for small to medium-size environments.

This best practice guide is focused on deploying and managing Epic Operational and Analytical Databases on VxRail. These best practices are determined by:

- Following Epic Operational Database, and Cogito storage best practices.
- Using Epic provided test tools to simulate ODB and Cogito production workloads.
- Determining the optimal performance and configuration for Operational Database and Cogito in a single 6-node VxRail cluster.

For the most recent status of VMware vSAN™ on Dell EMC VxRail with Epic, contact your Epic representative for the most current Storage Products and Technology Status Guide.

#### **Key Takeaways**

- Dell EMC VxRail can deliver predictable and consistent performance for Epic Operational and Analytical Databases in well prescribed architectures and scenarios.
- A solution configuration of one 6-node VxRail cluster with two five-disk-group, is capable of hosting both the Epic Operational and Analytical
- vSAN storage policy-based management provided the key to consistent performance during run-away report testing.
- A non-blocking, high-buffer count 10/25GbE or greater switch is required if you have questions please contact your Dell EMC representative.
- Hosting both databases on a single 6-node cluster provides cost savings in both administration and acquisition of the infrastructure.
- Consult with your Dell EMC and Epic representatives before procuring any hardware or starting your VxRail and Epic project. Selecting the wrong hardware may result in a sub-optimal configuration and possibly impact performance.
- Refer to your Epic Hardware Configuration Guide for hardware and storage specifications tailored to your organization.

# **Business Values**

Here are top 5 benefits to deploying Epic EHR on VxRail:

- Rapid deployment and configuration: Native VxRail deployment process of HCI infrastructure and VxRail Manager in a single deployment workflow of vCenter, the ESXi, and vSAN layers of VxRail.
- High performance and scalable hyperconverged infrastructure ensures consistent performance and predictable scalability for mission-critical EHR workloads, which makes administration and monitoring easier for Epic and infrastructure administrators.
- Automated Lifecycle Management: Minimize Epic workload impact and downtime during necessary patching and upgrading of the full private cloud stack using automated and self-managed services.
- Encryption: Native to vSAN, vSAN Encryption provides data-at-rest security at the cluster level and supports all vSAN features, including space efficiency features like deduplication and compression. Enabled with a few clicks, vSAN Encryption is built for compliance requirements and offers simple key management with support for all KMIP compliant key managers, such as CloudLink, Hytrust, SafeNet, Thales, and Vormetric. vSAN Encryption is FIPS 140-2 validated, meeting stringent U.S. federal government standards.
- Predictable hardware management from procurement to day-to-day administration. The familiarity of synonymous VxRail models allows IT groups to get new hardware up and running with minimal effort. Helping bridge the knowledge gaps between a database cluster and a presentation layer cluster.

#### **Key Results**

This reference architecture is a showcase of Dell EMC VxRail for operating and managing Epic EHR operational and analytic database workloads in a fully integrated environment. Key results can be summarized as the following:

- Dell EMC VxRail simplifies and accelerates the necessary virtual infrastructure deployment desired for Epic EHR workloads with a single workflow containing all individual sub-tasks.
- The HCI platform, specifically VxRail in this solution, provides linear scalability and predictable performance capability for EHR mission-critical workloads.
- Using the GenIO test tool, Dell EMC VxRail performs at expectable levels for both small and medium-size Epic customer environments.

**Note:** The performance results in this solution are validated on the HCI platform of the Dell EMC VxRail, which is also applied to general VMware vSAN with similar configurations.

#### Audience

This document is intended for architects, application developers, and CTOs in the healthcare ecosystem who are involved in the early phases of planning, design, and deployment of Epic in their environment or upgrading their existing Epic infrastructure. It is assumed that the reader is familiar with the concepts and operations of running Epic software.

# **Technology Overview**

Solution technology components are listed below:

- Dell EMC VxRail E560N
- VMware vSphere 6.7 U3
- VMware vSAN 6.7 U3
- InterSystems Caché and IRIS
- Microsoft SQL Server 2016

#### Dell EMC VxRail

VxRail systems are jointly developed by Dell EMC and VMware and are the only fully integrated, preconfigured, and tested HCI system optimized for VMware vSAN technology for software-defined storage. Managed through the ubiquitous VMware vCenter Server interface, VxRail provides a familiar vSphere experience that enables streamlined deployment and the ability to extend the use of existing IT tools and processes.

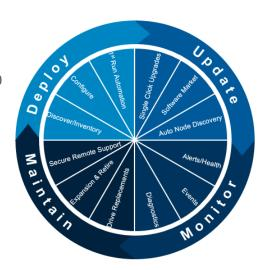
VxRail systems are fully loaded with integrated, mission-critical data services from Dell EMC and VMware including compression, deduplication, replication, and backup. VxRail delivers resiliency and centralized-management functionality enabling faster, better, and simpler management of consolidated workloads, virtual desktops, business-critical applications, and remote office infrastructure. As the exclusive hyperconverged infrastructure system from Dell EMC and VMware

VxRail systems are optimized for VMware vSAN software, which is fully integrated in the kernel of vSphere and provides full-featured and cost-effective software-defined storage. vSAN implements an efficient architecture, built directly into hypervisor. This distinguishes vSAN from solutions that typically install a virtual storage appliance (VSA) that runs as a guest VM on each host. Embedding vSAN into the ESXi kernel layer has advantages in performance and memory requirements. It presents storage as a familiar data store construct and works seamlessly with other vSphere features such as VMware vSphere vMotion

The VxRail software layers use VMware technology for server virtualization and software-defined storage. VxRail nodes are configured as ESXi hosts, and VMs and services communicate using the virtual switches for logical networking. VMware vSAN technology, implemented at the ESXi-kernel level, pools storage resources. This highly efficient SDS layer consumes minimal system resources, making more resources available to support user workloads. The kernel level integration also dramatically reduces the complexities involved in infrastructure management. vSAN presents a familiar datastore to the nodes in the cluster and Storage Policy Based Management provides the flexibility to easily configure the appropriate level of service for each VM.

VxRail HCI System Software, the VxRail management platform, is a strategic advantage for VxRail and further reduces operational complexity. VxRail HCI System Software provides out-of-the-box automation and orchestration for day 0 to day 2 system-based operational tasks, which reduces the overall IT OpEx required to manage the stack. No build-it-yourself HCI solution provides this level of lifecycle management, automation, and operational simplicity. With VxRail HCI System Software, upgrades are simple and automated with a single click. You can sit back and relax knowing you are going from one known good state to the next, inclusive of all the managed software and hardware component firmware. No longer do you need to verify hardware compatibility lists, run test and development scenarios, sequence and trial upgrades, and so on. The heavy lifting of sustaining and lifecycle management is already done for you.

- Deploy appliances with ease over 200 automated tasks
- Update all software in single click
- Monitor using dashboards for health, events, and physical views
- Maintain with direct access to support, articles, and community



#### Figure 1. VxRail HCI System Software

This best practice guide was developed using 6.7 U3. However, later versions of vSphere and vSAN are applicable.

## VMware vSphere 6.7 U3

VMware vSphere 6.7 provides a powerful, flexible, and secure foundation for business agility that accelerates the digital transformation to cloud computing and promotes success in the digital economy. vSphere 6.7 supports both existing and next-generation applications through its:

- Simplified customer experience for automation and management at scale
- Comprehensive built-in security for protecting data, infrastructure, and access
- Universal application platform for running any application anywhere

With vSphere 6.7, customers can run, manage, connect, and secure their applications in a common operating environment, across clouds and devices.

## VMware vSAN 6.7 U3

VMware vSAN is the industry-leading software powering VMware's software-defined storage and HCI solution. vSAN helps customers evolve their data center without risk, control IT costs, and scale to tomorrow's business needs. vSAN, native to the market-leading hypervisor, delivers flash-optimized, secure storage for all of your critical vSphere workloads. vSAN is built on industry-standard x86 servers and components that help lower TCO in comparison to traditional storage. It delivers the agility to easily scale IT and offers the industry's first native HCI encryption.

In vSAN 6.7 U3 release, it provides performance improvements and availability SLAs on all-flash configurations with deduplication enabled. Latency sensitive applications have better performance in terms of predictable I/O latencies and increased sequential I/O throughput. Rebuild times on disk and node failures are shorter, which provides better availability SLAs.

The 6.7 U3 release also support cloud native storage that provides comprehensive data management for stateful applications. With Cloud Native Storage, vSphere persistent storage integrates with Kubernetes.

vSAN 6.7 U3 simplifies day-1 and day-2 operations, and customers can quickly deploy and extend cloud infrastructure and minimize maintenance disruptions. Stateful containers orchestrated by Kubernetes can leverage storage exposed by vSphere (vSAN, VMFS, NFS) while using standard Kubernetes volume, persistent volume, and dynamic provisioning primitives.

### InterSystems Caché and IRIS

Epic licenses and uses InterSystems Caché and IRIS for the operational database to store and manage patient records, IRIS being the newer database. Within Caché and IRIS, data can be modeled and stored as tables, objects, or multidimensional arrays. Different models can seamlessly access data—without the need for performance—killing mapping between models. All three access methods can be simultaneously used on the same data with full concurrency. Thus, making it ideal for use in hospital environments where thousands of clinicians could access and manipulate the same data.

Epic leverages many features and functions from Caché and IRIS, however, one important note is the two main deployment architectures that Epic uses:

- Symmetric Multiprocessing (SMP)—The most commonly deployed architecture for Epic customers. The data server is accessed directly.
- Enterprise Cache Protocol (ECP)—A tiered architecture in which users access the data server via a pool of application servers. All data still resides on the data server. ECP is used in some of Epic's largest customers.

#### Microsoft SQL Server 2016

Epic Cogito can use either Oracle or Microsoft SQL Server for the underlying database. While testing we use Microsoft SQL Server 2016 which enables users to build modern applications either on-premises or in the cloud. Microsoft has added Always Encrypted, which encrypts data in use and at rest and enhanced SQL Server auditing capabilities. Those capabilities along with many others are the reasons why so many organizations chose to deploy Microsoft SQL Server.

# **Solution Configuration**

This section introduces the resources and configurations:

- Hardware resources
- Network configuration
- Architecture diagram
- vSAN storage policy configuration
- Storage policies and Epic EHR workloads
- Software resources

## Hardware Resources

In this solution, we used a total of six VxRail E560N platforms each configured with two disk groups, and each disk group consists of one cache-tier mixeduse NVMe and four capacity-tier read-intensive NVMe.

Each VxRail node in the cluster had the following configuration:

Table 1. Hardware Configuration for VxRail

PROPERTY	SPECIFICATION	
Node model name	VxRail E560N	
CPU	2 x Intel(R) Xeon(R) Platinum 8280 CPU @ 2.70GHz, 28 core each	
RAM	512GB	
Network adapter	2 x Mellanox CX-4 Lx SFP28	

Disks	Cache - 2 x 1.6TB Mix Use NVMe Intel
Disks	Capacity - 8 x Intel 4TB NVMe Read Intensive

# **Network Configuration**

As shown in Figure 1, we created a VMware vSphere Distributed Switch™ for each VxRail cluster to act as a single virtual switch across all associated nodes for the cluster. One dual 25GbE NIC on each of the nodes was configured for vSAN traffic. The other dual 25GbE NIC was configured on the VDS for VM, vMotion, and Management traffic. All the networks are configured on different VLAN IDs.

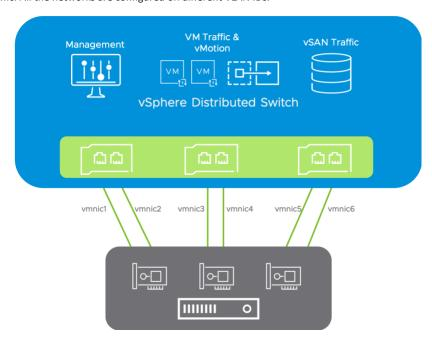


Figure 2. Network Configuration

Table 2. Virtual Distributed Switch Teaming Policy for 2x25 GbE Profile

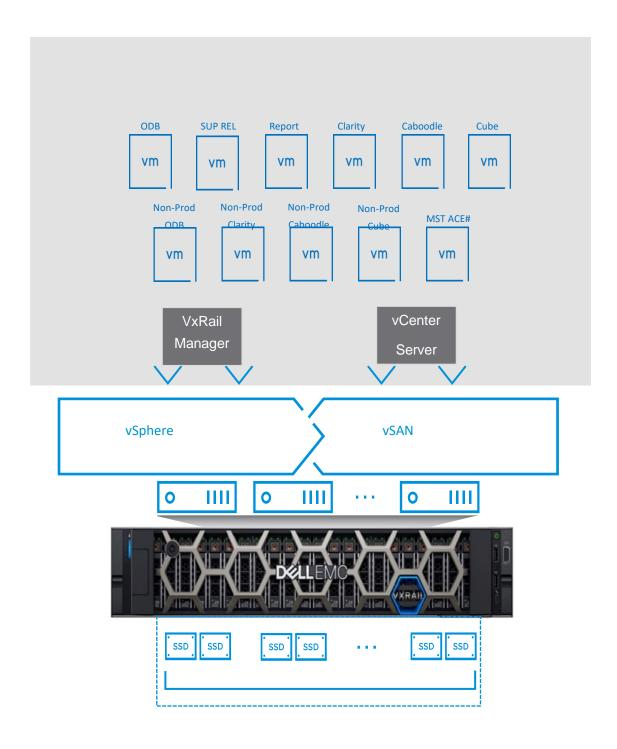
PORT GROUP	TEAMING POLICY	VMNIC0	VMNIC1
Management network	Route based on Physical NIC load	Active	Standby
VxRail Management	Route based on the originating virtual port	Active	Standby
VM network	Route based on Physical NIC load	Active	Standby
vSphere vMotion	Route based on Physical NIC load	Active	Standby
vSAN	Route based on Physical NIC load	Standby	Active

# Architecture Diagram

In this solution, we use a 6-node VxRail cluster with E560N to validate the Epic database workloads. We consulted with their lead architects and followed Epic best practices. Epic testing and recommendations methodology are quite strict and with the onset of hyperconverged infrastructure, they asked VMware to test additional workloads and scenarios.

Table 3. VM Type and Purpose

Database Type	Database Purpose	VM Count
ODB	Production	1
ODB	Non-Production	1
Report	Production	1
Support Release	Production	1
Clarity	Production	1
Clarity	Non-Production	1
Caboodle	Production	1
Caboodle	Non-Production	1
Cube	Production	1
Cube	Non-Production	1
MST ACE	Production	1
vCenter	Production	1
VxRail Manager	Production	1
Platform Server Controller	Production	1



## Figure 3. Epic ODB and Analytical Database VxRail Cluster

With our Database VxRail cluster, both performance and availability are the driving factors; thus, we use (6) nodes that allow us to use Failures to Tolerate of 2 (FTT=2). The architecture illustrated above will deliver the required performance for Epic ODB. We found that while using RAID1 for the ODB's VDMK's and running an aggressive IO test that vSAN maintains the required IO response time. This configuration is designed for a small Epic customer. This cluster size can scale to what is required in Epic's Hardware configuration guide.

## **VxRail Best Practice:**

- Designate a VxRail cluster for the Database workloads
- Leverage SPBM (Storage Policy Based Management) for performance and availability
- Use RAID1 and FTT=2 for all ODB VMDKs
- Use RAID1 and IOPs Limiter set to 3000 IOPS for all other VMs on the Database VxRail Cluster
- **Enable Checksum**
- Disable Dedupe and Compression

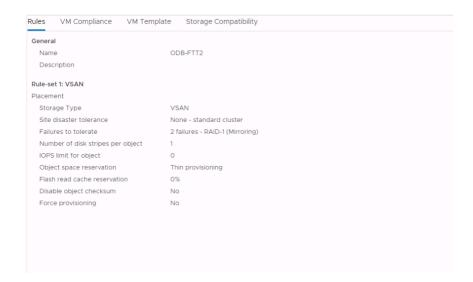
# vSAN Storage Policy Configuration

In our design, we use different storage policies for the Epic workloads. Table 3 shows a detailed configuration.

Table 4. vSAN Storage Policy Configuration for Epic Workloads

Feature	Value	Applied to VMs	Description
Failure to Tolerate	2 failure – RAID-1 (Mirroring)	ODB	Defines the number of disks, host, or fault domain failures a storage object can tolerate. This set for both PROD and NON-PROD ODB VMs.
Failure to Tolerate	1 failure – RAID-1 (Mirroring)	vCenter, MST ACE#	Defines the number of disks, host, or fault domain failures a storage object can tolerate. This is set for all other VMs in Database cluster.
IOPS Limiter	3,000	SUP REL, Report, Clarity, Caboodle, Cube, Non-Prod ODB, Non-Prod Caboodle, Non-Prod Cube, Non-Prod Clarity	Sets the maximum number of IOPS per VMDK. This is set on all VM's VMDKS in the Database Cluster except for PROD and NON-PROD ODB.
Dedupe and Compression	Disabled		Block-level deduplication and compression for storage efficiency.
Checksum	Enabled		Checksum enabled in each VxRail cluster.

SPBM ODB, RAID-1 with FTT=2 example:



# SPBM IOPS Limiter set at 3000 IOPS per VMDK with RAID-1 example:

General		e Storage Compatibility
Name		IOPS Limiter
Description		
Rule-set 1: VSAN		
Placement		
Storage Type		VSAN
Site disaster tolerance		None - standard cluster
Failures to tolerate		1 failure - RAID-1 (Mirroring)
Number of disk stripes	per object	1
IOPS limit for object		3000
Object space reservation	on	Thin provisioning
Flash read cache reserv	ation /	0%
Disable object checksur	m	No
Force provisioning		No

SPBM RAID-1 with FTT=1 example:

escription  -set 1: VSAN  ement  orage Type  te disaster tolerance  lillures to tolerate  RAID1-FTT1  VSAN  NONE - standard cluster  1 failure - RAID-1 (Mirroring)
ement orage Type  te disaster tolerance  VSAN None - standard cluster
ement orage Type VSAN te disaster tolerance None - standard cluster
orage Type VSAN te disaster tolerance None - standard cluster
te disaster tolerance None - standard cluster
illures to tolerate 1 failure - PAID-1 (Mirroring)
mares to tolerate
umber of disk stripes per object 1
PS limit for object 0
oject space reservation Thin provisioning
ash read cache reservation 0%
sable object checksum No
prce provisioning No

## Storage Policies and Epic EHR Workloads

During our test cycles we concluded, with Epic's guidance, the use of the IOPS Limiter Storage Policy would be beneficial to prevent any performance impact to the ODB environment in the event of an unplanned IO change. As noted in Table 3 we recommend the IOPS Limiter with 3,000 IOPS per VMDK with FTT=1 to be the vSAN Default Storage Policy. We also recommend using FTT=2 for both PROD ODB and NON-PROD ODB. This gives the ODB environment the ability to handle two failures within the VxRail cluster prior to the ODB failing over to the DR site. Lastly, we recommend using RAID1 for all VMs and VMDKs in the Database cluster. RAID1 will deliver the performance that the Operational and Analytical databases require.

With mission-critical workloads such as an EHR, we recommend using the default setting of Checksum. vSAN uses an end-to-end checksum to ensure the integrity of data by confirming that each copy of a file is exactly the same as the source file. The system checks the validity of the data during read/write operations, and if an error is detected, vSAN repairs the data or reports the error. If a checksum mismatch is detected, vSAN automatically repairs the data by overwriting the incorrect data with the correct data. Also, we recommend disabling Dedupe and Compression as it may impact application response time. The performance requirements for the Operational database are such that it requires the lowest level of latency. Since the Operational database is a flat-file dedupe would not be of benefit.

# **Software Resources**

**Table 5. Software Resources** 

SOFTWARE	VERSION	PURPOSE
VxRail HCI System Software	4.7.300	VxRail HCI System Software provides out-of-the-box automation and orchestration for day 0 to day 2 system-based operational tasks
VMware vSphere and vSAN	6.7 U3 - 14320388	vSphere Cluster to host virtual machines and provide vSAN Cluster. vSAN is a software-defined storage solution for hyperconverged infrastructure.
VMware vCenter Server	6.7 U3 - 14367737	Centralized platform for managing VMware vSphere

		environments
Centos	7.6.1810	Operating system for Operational database
InterSystems Caché	2018.1	Operational database platform
InterSystems IRIS	2019.1	Operational database platform
Microsoft Windows Server	2016, x64, Standard Edition	Operating system for Analytical database
Microsoft SQL Server 2016	2016 Enterprise Edition	Analytical database platform
GenIO	1.10.3	Epic Test Tool
DiskSpd	2.0.17	Microsoft test tool for SQL

#### **VxRail Best Practice:**

- Ensure the ESXi and vCenter builds versions are on Epic's Target Platform
- Ensure the Linux and Windows versions are on Epic's Target Platform and supported by VMware
- Ensure the Oracle and/or Microsoft SQL Servers versions are on Epic's Target Platform
- Contact epic@vmware.com prior to conducting any testing or procuring hardware to ensure the success of your project

# Check out the following references:

- **VMware Performance Best Practices**
- VMware Best Practices for SQL Server

# Operational Database Caché Linux VM Best Practices and Layout

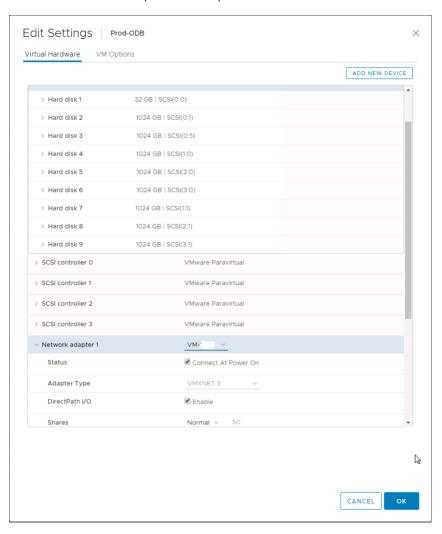
One of the key differences between VxRail and traditional 3 tier architecture with Fibre Channel SAN storage is presenting disk to the OS. With SAN storage a RAW Disk mapping is presented, however, with VxRail a VMDK is presented. This greatly reduces the complexity of both administration and troubleshooting. Follow the Epic Storage Quick Reference Guide for the storage layout starting from the VM configuration which remains the same with VxRail.

- Use Multiple PVSCSI Controllers
- Use VMXNET3 NIC
- Distribute the disks across the PVSCSI controllers
  - PVSCSI 0: OS/database VMDKs
  - PVSCSI 1: Database, /epic/prd, /epic VMDKs
  - PVSCSI 2: Database, /epic/prd, /epic VMDKs
  - PVSCSI 3: Database, Journal VMDKs
- Configure the IO Scheduler

- Create Volume Groups
- **Create Logical Volumes**
- Create File Systems
- Mount File Systems

The VM CPU, RAM, and storage layout will be documented in the Hardware Configuration Guide.

Below is our Prod-ODB VM layout as an example.



# SQL Cogito VM Best Practices and Layout

As mentioned previously, the disk type presented to the OS is a key difference with VxRail. This greatly reduces the complexity of administration, troubleshooting, and configuration. We follow the Epic Cogito on VMware Architecture document.

- Use Multiple PVSCSI Controllers
- Use VMXNET3 NIC

- Distribute the disks across the PVSCSI controllers
- Configure Windows Disks, except OS, for 64K Block Size

# **Solution Validation**

There are three typical profiles of Epic customers: small, medium, and large.

- Small customers can generate up to 5M global references and <25K IOPs.
- Medium customers generate between 5M to 10M global references and between 25K 50K IOPs.
- Large customers generate more than 10M global references and >50K IOPs.

Epic requires consistent and predictable response times for their applications. Notably, the ODB has the following requirements:

- Random reads to the ODB, using the file system response time:
  - Average read latencies must be 2ms or less
  - 99% of read latencies must be below 60ms
  - 99.9% of read latencies must be below 200ms
  - 99.99% of read latencies must be below 600ms
- Random writes to the ODB, using the file system response time:
  - Average write latencies must be 1ms or less
- Average write cycle must be completed <45 seconds

Using the GenIO test tool VxRail performs at expectable levels for both small and medium-size Epic customer environments. While VxRail also performs well for large size customer profiles, Epic has restricted HCI to small and medium customers for initial support.

## Conclusion

Dell EMC VxRail with VMware vSAN proves to be on-par with traditional storage for mission-critical workloads such as Epic EHR. However, performance is only one factor for such a demanding and dynamic ecosystem; vSAN also delivers both cost-effectiveness and agility. vSAN powered HCI organically changes the EHR ecosystem and exposes the business application owners to architectural efficiency and simplicity by empowering them with deployment choices without sacrificing performance.

By adopting vSAN on Dell EMC VxRail hyperconverged infrastructure, owners can more readily collaborate and architect for the business problems of today and tomorrow.

#### Reference

- Dell EMC VxRail
- VMware vSphere
- VMware vSAN

# About the Author

Christian Rauber, a staff solutions architect in the Hyperconverged Infrastructure, Product Enablement team wrote the original version of this paper.

The following reviewers also contributed to the paper contents:

- Victor Dery, Senior Principal Engineer of VxRail Technical Marketing in Dell EMC
- David Glynn, Senior Principal Engineer of VxRail Technical Marketing in Dell EMC
- George OToolelii, Senior Advisor, Product Marketing in Dell EMC





Copyright © 2020 VMware, Inc. (with portions by Dell, Inc or its other subsidiaries). All rights reserved. This product is protected by U.S. and international copyright and intellectual property laws. VMware products are covered by one or more patents listed at vmware.com/go/patents. VMware is a registered trademark or trademark of VMware, Inc. and its subsidiaries in the United States and other jurisdictions. Dell Technologies, Dell, EMC, Dell EMC, VxRail and other trademarks are trademarks of Dell Inc. or its subsidiaries. All other marks and names mentioned herein may be trademarks of their respective companies. Item No: vmw-wp-temp-word-104-proof 5/19